

2015/2016 Global Resources Report

Government and Philanthropic Support for Lesbian, Gay, Bisexual, Transgender, and **Intersex Communities**

The 2015-2016 Global Resources Report analyzes data from:

511 15 12,964 2,755

Foundations & Corporations


Governments & Multilateral Agencies Grants

Grantees

Over the two-year period of 2015 and 2016, institutional funding for Lesbian, Gay, Bisexual, Transgender and Intersex issues totaled more than \$524 million.

GLOBAL LGBTI FUNDING, BY YEAR ¹


ONE COIN = \$1 MILLION



\$182,958,358

\$182,958,358


EXCLUDING U.S. GOVERNMENT AND GLOBAL EQUALITY FUND FUNDING



\$241,810,941

\$223,241,549

EXCLUDING U.S. GOVERNMENT AND GLOBAL EQUALITY FUND FUNDING




2015

\$275,011,450

\$264,140,066

EXCLUDING U.S. GOVERNMENT AND GLOBAL EQUALITY FUND FUNDING



2016


\$249,025,086

\$249,025,086

EXCLUDING U.S. GOVERNMENT AND GLOBAL EQUALITY FUND FUNDING

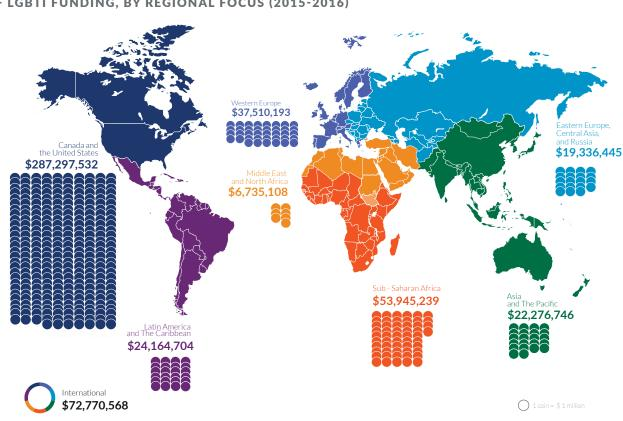
During the same period, foundations awarded a total of \$242.8 billion while governments and multilateral agencies awarded \$274.2 billion. As such, for every \$100 awarded by foundations, only 17 cents specifically benefited LGBTI communities. For every \$100 awarded by government and multilateral agencies, only 4 cents specifically benefited LGBTI communities.

LGBTI FUNDING COMPARED TO OVERALL FUNDING



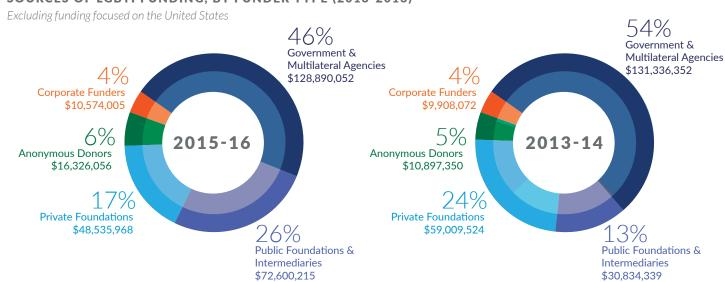
Moreover, no region outside of Canada and the United States received more than \$55 million over the two-year period of 2015-2016.

MAP OF LGBTI FUNDING, BY REGIONAL FOCUS (2015-2016)



Excluding funding for the United States, the largest share of funding came from government and multilateral agencies, and the highest funded issue was human rights.

SOURCES OF LGBTI FUNDING, BY FUNDER TYPE (2013-2016)



Data were not available for all four years from the U.S. Government and the Global Equality Fund, two of the largest funders of LGBTI Issues. The chart above shows the total LGBTI funding both the largest funders of LGBTI Issues. The chart above shows the total LGBTI funding both the largest funders of LGBTI Issues. The chart above shows the total LGBTI funding both the largest funders of LGBTI Issues. The chart above shows the total LGBTI funding both the largest funders of LGBTI Issues. The chart above shows the total LGBTI funding both the largest funders of LGBTI Issues. The chart above shows the total LGBTI funding both the largest funders of LGBTI Issues. The chart above shows the total LGBTI funding both the largest funders of LGBTI Issues. The chart above shows the total LGBTI funding both the largest funders of LGBTI Issues. The chart above shows the total LGBTI funding both the largest funders of LGBTI Issues. The chart above shows the largest funders of LGBTI Issues are the largest funders of LGBTI Issues and the largest funders of LGBTI Issues are the largincluding and excluding these funders so as to provide the most accurate picture possible of the trend line.



